



OKLAHOMA HORSE RACING COMMISSION
AUDIT REPORT OF GAMING OPERATIONS
WILL ROGERS DOWNS AND REMINGTON PARK

## **Contract Audit**

January 2019

Cindy Byrd, CPA
State Auditor & Inspector

OKLAHOMA HORSE RACING COMMISSION AUDIT REPORT OF GAMING OPERATIONS WILL ROGERS DOWNS AND REMINGTON PARK JANUARY 2019



## Cindy Byrd, CPA | State Auditor & Inspector

2300 N. Lincoln Blvd., Room 123, Oklahoma City, OK 73105 | 405.521.3495 | www.sai.ok.gov

February 19, 2019

#### TO THE MEMBERS OF THE OKLAHOMA HORSE RACING COMMISSION

Transmitted herewith is the Audit Report of Gaming Operations for Will Rogers Downs and Remington Park for the month of January 2019. The report is the result of our monitoring and data accumulation in accordance with the State Auditor and Inspector's contract with the Oklahoma Horse Racing Commission (OHRC) and Title 3A of the Oklahoma Statutes for Gaming.

The goal of the State Auditor and Inspector is to promote accountability and fiscal integrity in state and local government. Maintaining our independence as we provide this service to the taxpayers of Oklahoma is of utmost importance.

We wish to take this opportunity to express our appreciation for the assistance and cooperation extended to our Office during our engagement.

Sincerely,

Cindy Byrd, CPA

**OKLAHOMA STATE AUDITOR & INSPECTOR** 



### **TABLE OF CONTENTS**

	PAGE
STATE AUDITOR AND INSPECTOR LETTER	4
TOTAL GAMING REVENUE	5
COMPARISON OF PRIOR MONTH AND PRIOR YEAR	6
YEAR TO DATE GAMING TOTALS	7
WILL ROGERS DOWNS REVENUE	8
REMINGTON PARK REVENUE	9
PRIOR TWELVE MONTH GRAPH	10



## Cindy Byrd, CPA | State Auditor & Inspector

2300 N. Lincoln Blvd., Room 123, Oklahoma City, OK 73105 | 405.521.3495 | www.sai.ok.gov

## TO THE MEMBERS OF THE OKLAHOMA HORSE RACING COMMISSION

We performed an audit in accordance with the OHRC Gaming Contract and Title 3A of the Oklahoma Statutes for Gaming. The information presented in this report is derived from gaming data obtained from the gaming vendors and licensees located at Will Rogers Downs and Remington Park for the month of January 2019.

Because our procedures do not constitute an audit conducted in accordance with generally accepted auditing standards, we do not express such an opinion on the information. This report relates only to this information and does not extend to any financial statements of the racetracks or racinos.

In planning and performing these procedures, we considered the internal control structure of the gaming departments; however, our procedures were substantially less in scope than the procedures we would have applied if we had been engaged to express an opinion on the internal controls. Accordingly, we do not express an opinion on their internal control structure.

Sincerely,

Cindy Byrd, CPA

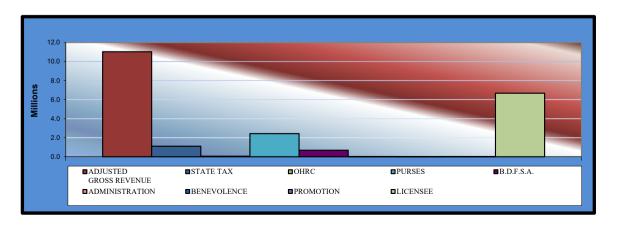
**OKLAHOMA STATE AUDITOR & INSPECTOR** 

February 19, 2019



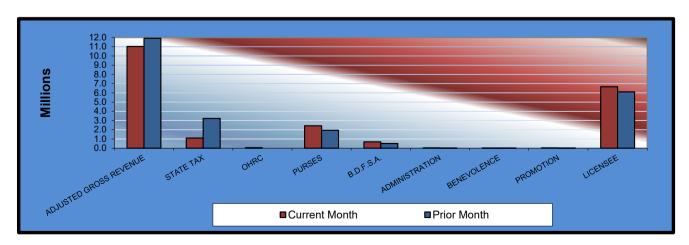
# Gaming at Oklahoma Horse Racing Tracks Will Rogers Downs and Remington Park Total Gaming Revenue January 2019

	<u>TOTAL</u>	WILL ROGERS DOWNS	REMINGTON PARK
Gaming Days This Month	62	31	31
Adjusted Gross Revenue	<u>\$11,032,062.07</u>	<u>\$1,558,345.45</u>	<u>\$9,473,716.62</u>
State Tax			
General Revenue Fund	132,384.75	18,700.15	113,684.60
Education Reform	970,821.47	137,134.42	833,687.05
	,	,	,
Oklahoma Horse Racing Commission	55,160.31	7,791.73	47,368.58
Purse Fund			
Purses			
Thoroughbred	1,259,917.26	167,775.37	1,092,141.89
Quarterhorse	1,047,748.38	153,601.24	894,147.14
Paint & Appaloosa	126,280.99	17,066.80	109,214.19
Breeding Development Fund	,	,	,
Special Account			
Thoroughbred	302,091.81	20,248.74	281,843.07
Quarterhorse	358,059.79	15,620.46	342,439.33
Paint & Appaloosa	29,919.90	1,735.59	28,184.31
<u>Administration</u>			
Thoroughbred	16,020.60	1,928.45	14,092.15
Quarterhorse	14,418.55	1,735.61	12,682.94
Paint & Appaloosa	1,602.07	192.85	1,409.22
Benevolence			
Thoroughbred	8,010.31	964.23	7,046.08
Quarterhorse	7,209.27	867.80	6,341.47
Paint & Appaloosa	801.03	96.42	704.61
<u>Promotions</u>			
Thoroughbred	16,020.60	1,928.45	14,092.15
Quarterhorse	14,418.55	1,735.61	12,682.94
Paint & Appaloosa	1,602.07	192.85	1,409.22
Licensee	\$6,669,574.36	\$1,009,028.68	\$5,660,545.68



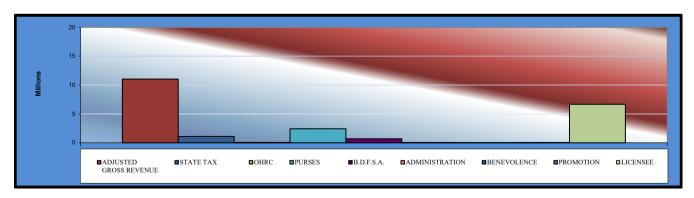
### Gaming at Oklahoma Horse Racing Tracks Will Rogers Downs and Remington Park Comparison of Prior Month and Prior Year January 2019

O D	<u>TOTAL</u>	PRIOR MONTH	% CHANGE	January <u>2018</u>	% CHANGE
Gaming Days	62	62	0.00%	62	0.00%
Adjusted Gross Revenue	\$11,032,062.07	\$11,918,995.79	-7.44%	\$10,799,639.07	2.15%
Otata Tara					
State Tax General Revenue Fund	132,384.75	387,524.46	-65.84%	129,595.68	2.15%
Education Reform	970,821.47	2,841,846.06	-65.84%	950,368.24	2.15%
Education Reform	970,021.47	2,041,040.00	-05.04 70	930,306.24	2.1576
Oklahoma Horse Racing					
Commission	55,160.31	59,594.98	-7.44%	53,998.20	2.15%
Power Found					
Purse Fund					
<u>Purses</u> Thoroughbred	1,259,917.26	1,003,747.00	25.52%	1,232,923.20	2.19%
Quarterhorse	1,047,748.38	843,471.57	25.52%	1,025,923.20	2.19%
Paint & Appaloosa	1,047,746.36	100,761.07	24.22% 25.33%	130,440.15	-3.19%
Breeding Development Fund	120,200.99	100,701.07	20.3370	130,440.13	-3.1970
Special Account					
Thoroughbred	302,091.81	228,246.32	32.35%	294,737.28	2.50%
Quarterhorse	358,059.79	265,322.42	34.95%	348,972.71	2.60%
Paint & Appaloosa	29,919.90	22,438.25	33.34%	22,325.90	34.01%
Administration	29,919.90	22,430.23	33.3470	22,020.90	34.0170
Thoroughbred	16,020.60	12,635.83	26.79%	15,668.31	2.25%
Quarterhorse	14,418.55	11.372.24	26.79%	14.101.48	2.25%
Paint & Appaloosa	1,602.07	1,263.58	26.79%	1,566.83	2.25%
Benevolence	1,002.01	1,200.00	20.70	1,000.00	2.2070
Thoroughbred	8,010.31	6,317.92	26.79%	7,834.15	2.25%
Quarterhorse	7,209.27	5,686.13	26.79%	7,050.74	2.25%
Paint & Appaloosa	801.03	631.79	26.79%	783.42	2.25%
Promotions					
Thoroughbred	16,020.60	12,635.83	26.79%	15,668.30	2.25%
Quarterhorse	14,418.55	11,372.24	26.79%	14,101.48	2.25%
Paint & Appaloosa	1,602.07	1,263.58	26.79%	1,566.83	2.25%
Licensee	\$6,669,574.36	\$6,102,864.52	9.29%	\$6,532,014.42	2.11%



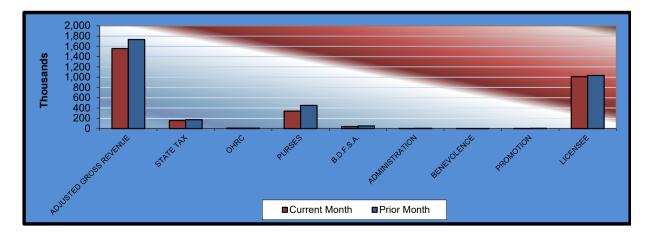
### Gaming at Oklahoma Horse Racing Tracks Will Rogers Downs and Remington Park Year to Date Gaming Totals Comparison January 2019

	WILL ROGERS	REMINGTON	2019	2018	%
	<b>DOWNS</b>	<u>PARK</u>	<u>TOTAL</u>	<u>TOTAL</u>	<b>CHANGE</b>
Gaming Days This Year	31	31	62	62	0.00%
Adjusted Gross Revenue	<u>\$1,558,345.45</u>	\$ <u>9,473,716.62</u>	\$11,032,062.07	\$10,799,639.07	2.15%
Adjusted Gross Revende	<u>Ψ1,000,010.10</u>	ψο, 17 ο, 7 10.02	<u> </u>	<u>Ψ10,700,000.07</u>	2.1070
State Tax					
General Revenue Fund	18,700.15	113,684.60	132,384.75	129,595.68	2.15%
Education Reform	137,134.42	833,687.06	970,821.48	950,368.24	2.15%
		·	·	,	
Oklahoma Horse Racing Commission	7,791.73	47,368.58	55,160.31	53,998.20	2.15%
Purse Fund					
<u>Purses</u>					
Thoroughbred	167,775.37	1,092,141.89	1,259,917.26	1,232,923.20	2.19%
Quarterhorse	153,601.24	894,147.14	1,047,748.38	1,025,921.75	2.13%
Paint & Appaloosa	17,066.80	109,214.19	126,280.99	130,440.15	-3.19%
Breeding Development Fund					
Special Account					
Thoroughbred	20,248.74	281,843.07	302,091.81	294,737.28	2.50%
Quarterhorse	15,620.46	342,439.33	358,059.79	348,972.71	2.60%
Paint & Appaloosa	1,735.59	28,184.31	29,919.90	22,325.90	34.01%
<u>Administration</u>					
Thoroughbred	1,928.45	14,092.15	16,020.60	15,668.31	2.25%
Quarterhorse	1,735.61	12,682.94	14,418.55	14,101.48	2.25%
Paint & Appaloosa	192.85	1,409.22	1,602.07	1,566.83	2.25%
<u>Benevolence</u>					
Thoroughbred	964.23	7,046.08	8,010.31	7,834.15	2.25%
Quarterhorse	867.80	6,341.47	7,209.27	7,050.74	2.25%
Paint & Appaloosa	96.42	704.61	801.03	783.42	2.25%
<u>Promotions</u>					
Thoroughbred	1,928.45	14,092.15	16,020.60	15,668.30	2.25%
Quarterhorse	1,735.61	12,682.94	14,418.55	14,101.48	2.25%
Paint & Appaloosa	192.85	1,409.22	1,602.07	1,566.83	2.25%
Licensee	\$1,009,028.68	\$5,660,545.68	\$6,669,574.36	\$6,532,014.42	2.11%



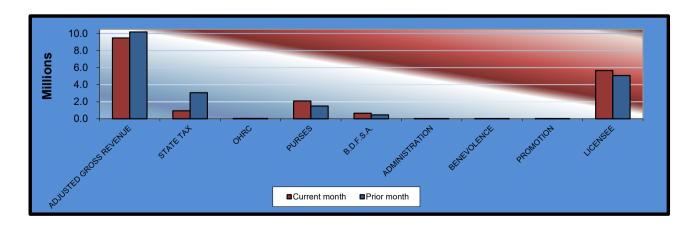
### Gaming at Oklahoma Horse Racing Tracks Will Rogers Downs and Remington Park Will Rogers Downs Revenue January 2019

Will Rogers Downs	CURRENT MONTH	PRIOR MONTH	% CHANGE	January 2018	% CHANGE
Gaming Days	31	31	0.00%	31	0.00%
Adjusted Gross Revenue	\$1,558,345.45	\$1,731,641.12	-10.01%	\$1,584,601.37	-1.66%
State Tax					
General Revenue Fund	18,700.15	20,779.69	-10.01%	19,015.23	-1.66%
Education Reform	137,134.42	152,384.43	-10.01%	139,444.92	-1.66%
Oklahoma Horse Racing					
Commission	7,791.73	8,658.21	-10.01%	7,923.01	-1.66%
Purse Fund					
<u>Purses</u>					
Thoroughbred	167,775.37	224,096.01	-25.13%	170,602.14	-1.66%
Quarterhorse	153,601.24	205,163.76	-25.13%	156,189.21	-1.66%
Paint & Appaloosa	17,066.80	22,795.97	-25.13%	17,354.36	-1.66%
Breeding Development Fund	•	,		•	
Special Account					
Thoroughbred	20,248.74	27,046.07	-25.13%	20,589.91	-1.66%
Quarterhorse	15,620.46	20,864.11	-25.13%	15,883.65	-1.66%
Paint & Appaloosa	1,735.59	2,318.22	-25.13%	1,764.85	-1.66%
Administration					
Thoroughbred	1,928.45	2,575.82	-25.13%	1,960.94	-1.66%
Quarterhorse	1,735.61	2,318.23	-25.13%	1,764.85	-1.66%
Paint & Appaloosa	192.85	257.58	-25.13%	196.09	-1.65%
Benevolence					
Thoroughbred	964.23	1,287.91	-25.13%	980.47	-1.66%
Quarterhorse	867.80	1,159.12	-25.13%	882.42	-1.66%
Paint & Appaloosa	96.42	128.79	-25.13%	98.05	-1.66%
Promotions					
Thoroughbred	1,928.45	2,575.82	-25.13%	1,960.94	-1.66%
Quarterhorse	1,735.61	2,318.23	-25.13%	1,764.85	-1.66%
Paint & Appaloosa	192.85	257.58	-25.13%	196.09	-1.65%
Licensee	\$1,009,028.68	\$1,034,655.57	-2.48%	\$1,026,029.39	-1.66%



# Gaming at Oklahoma Horse Racing Tracks Will Rogers Downs and Remington Park Remington Park Revenue January 2019

Remington Park	CURRENT	PRIOR	%	January	%
Gaming Days	<u>MONTH</u> 31	<u>MONTH</u> 31	<u>CHANGE</u> 0.00%	<b>2018</b> 31	<u>CHANGE</u> 0.00%
Gaming Days	31	31	0.00%	31	0.00%
Adjusted Gross Revenue	\$9,473,716.62	\$10,187,354.67	-7.01%	\$9,215,037.70	2.81%
State Tax					
General Revenue Fund	113,684.60	366,744.77	-69.00%	110,580.45	2.81%
Education Reform	833,687.05	2,689,461.63	-69.00%	810,923.32	2.81%
Oklahoma Horse Racing					
Commission	47,368.58	50,936.77	-7.01%	46,075.19	2.81%
Dunce Found					
Purse Fund					
<u>Purses</u> Thoroughbred	1,092,141.89	779,650.99	40.08%	1,062,321.06	2.81%
Quarterhorse	894,147.14	638,307.81	40.08%	869,732.54	2.81%
Paint & Appaloosa	109,214.19	77,965.10	40.08%	113,085.79	-3.42%
Breeding Development Fund	109,214.19	77,905.10	40.0070	113,003.19	-5.42 /0
Special Account					
Thoroughbred	281,843.07	201,200.25	40.08%	274,147.37	2.81%
Quarterhorse	342,439.33	244,458.31	40.08%	333,089.06	2.81%
Paint & Appaloosa	28,184.31	20,120.03	40.08%	20,561.05	37.08%
Administration	20, 104.01	20,120.00	40.0070	20,001.00	37.0070
Thoroughbred	14,092.15	10,060.01	40.08%	13,707.37	2.81%
Quarterhorse	12,682.94	9,054.01	40.08%	12,336.63	2.81%
Paint & Appaloosa	1,409.22	1,006.00	40.08%	1,370.74	2.81%
Benevolence	.,	.,000.00	.0.0070	.,0.0	2.0.75
Thoroughbred	7,046.08	5,030.01	40.08%	6,853.68	2.81%
Quarterhorse	6,341.47	4,527.01	40.08%	6,168.32	2.81%
Paint & Appaloosa	704.61	503.00	40.08%	685.37	2.81%
Promotions					
Thoroughbred	14,092.15	10,060.01	40.08%	13,707.36	2.81%
Quarterhorse	12,682.94	9,054.01	40.08%	12,336.63	2.81%
Paint & Appaloosa	1,409.22	1,006.00	40.08%	1,370.74	2.81%
Licensee	\$5,660,545.68	\$5,068,208.95	11.69%	\$5,505,985.03	2.81%



## Gaming at Oklahoma Horse Racing Tracks Will Rogers Downs and Remington Park Prior Twelve Month Graph January 2019

